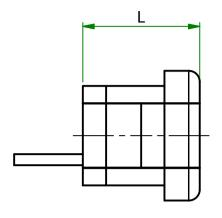
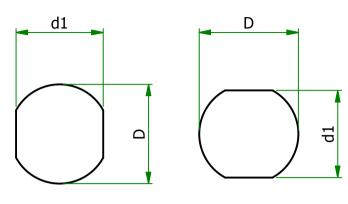
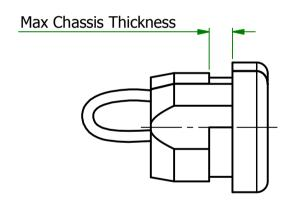
MOUNTING HOLES






ANTIROTATION

ELONGATED





UNCONTROLLED

Part Number	Colour	Cable Shape	Cable Size	D	d1	L	Max Panel Thickness	Part ID
465753	WHITE	Round	6.4-7.4 [0.252"-0.291"]	12.7-13.1 [0.500"-0.516"]	11.5 [0.453"]	11 [0.433"]	4 [0.157"]	1144251



essentracomponents.com

© 2013 Essentra Components. All rights reserved. Registered in England, Company No. 547495. Registered Office: Avebury House, 201-249 Avebury Boulevard, Milton Keynes, MK9 1AU

Condition of Sale can be found on our website: essentra.com.

Essentra Components does not warrant that the files will be error free and may create new versions ("Upgrades") at any time, which may correct such errors. Essentra Components has no obligation to notify you of such upgrades. Any upgraded file will be published to the website, when it becomes available.

You are not permitted to load any of the files on to a network server for the purposes of distribution to one or more other computer(s) on that network or to effect such distribution. Essentra Components shall not be liable for any loss or damage whatsoever or however caused, arising directly or indirectly from the use of the files.

UNLESS OTHERWISE STATED											
ALL DIME	ENSIC	NS IN	mm	DO NOT SCALE							
LINEAR	R TOL	ERAN	CE	THIRD ANGLE PROJECTION							
SIZE 0-10mm 10-30mm 30-50mm	(0) ±0.5 ±0.5 ±0.5		(0.00) ±0.10 ±0.15 ±0.20	—							
50-100mm 100-200mm 200-300mm 300-500mm +500mm	±0.8 ±1.5 ±2.0 ±3.0 ±5.0	±1.20	±0.25 ±0.40 ±0.80 ±1.00 ±1.50	ANGULAR TOLERANCE ±0.5 DEGREES UNSPECIFIED RADII 0.25mm DRAFT ANGLE 0.5 DEGREES DIMENSIONS IN BRACKETS [] ARE IN INCHES FOR REFERENCE ONLY							
000 0041 5				CREATE DATE							

MATERIAL NYLON

ITEM No. 465753

TITLE STRAIGHT STRAIN RELIEF

BUSH

DWG.No. | CREATE DATE. 12/May/2016

P110020-2

2