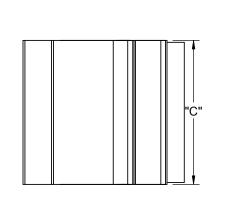

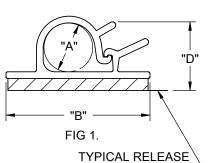


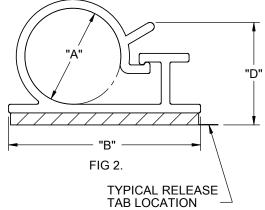
PART NO.	"A" HOLDING CAPACITY	"B"±.015	"C"±.020	"D" REF AT MAX. CAPACITY	FIG NO.	
KKL-4-RT	1/4 [6.4]	3/4 [19.7]	3/4 [19.7]	9/16 [14.3]	1	
KKL-8-RT	1/2 [12.7]	1 [25 4]	1 [05 4]	27/32 [21.4]	2	
KKL-12-RT	3/4 [19.1]	1 [25.4]	1 [25.4]	1 [25.4]		







TAB LOCATION



## NOTES:

- 1. MATERIAL: RIGID PVC (RMS-04)
  ALSO AVAILABLE IN CLEAR PVC (RMS-32), BY
  SPECIAL ORDER.
- 2. COLOR: GRAY.
- 3. TAPE: 1/16 [1.6] THICK, DOUBLE SIDED ADHESIVE (RMS-15), WHITE LINER.
- 4. CUSTOM LENGTHS AVAILABLE BY SPECIAL ORDER.
- 5. COLOR BLACK AVAILABLE BY SPECIAL ORDER ONLY.
  TO ORDER ADD SUFFIX "-BK" TO THE PART NO.

G	SEE CO 200197 FOR CHANGES	SK	06/03/08
-	SEE ENGINEERING FOR REV A-F		
REV.	DESCRIPTION	ENGR.	DATE

_								
	KWIK-KLIP, TYPE "L"						DWG IN IN [MM]	R
[	CREATED USING SOLIDWORKS FILE #: KKL			DWN: S.M.	APP: -	FINAL		
ſ	TOLERANCES UNLESS NOTED	SHEET: 1 OF 1	SHEET SIZE: A	DT: 11/28/00	CHKD: -	PART#		PRINT
/08	.XX=±.010 .XXX=±.005 FRAC.=±1/64	RE: RICHCO, INC.		RICHCO, INC. ENG@RICHCO-INC.COM (773) 539-4060		SEE TABLE		CA
TE	ANG.=±1°			(113) 3.	39-4000			